# **CATV Line Amplifiers/Power Inserters RE SIDACtor Device**



This *SIDACtor* device is a 3000 A solid state protection device offered in a non-isolated TO-220 package. It protects equipment located in the severe surge environment of CATV (Community Antenna TV) applications.

In CATV line amplifiers and power inserters, this device can replace the gas tubes traditionally used for station protection because *SIDACtor* devices have much tighter voltage tolerances.

### **Electrical Parameters**

	Part	V <sub>DRM</sub>	V <sub>S</sub>	V <sub>T</sub>	I <sub>DRM</sub>	I <sub>S</sub>	I <sub>T</sub>	I <sub>H</sub>	C <sub>O</sub>
	Number *	Volts	Volts	Volts	μAmps	mAmps	Amps **	mAmps	pF
I	P1900RE	140	220	4	5	800	2.2/25	50	260

<sup>\*</sup> For surge ratings, see table below.

#### General Notes:

- All measurements are made at an ambient temperature of 25 °C. I<sub>PP</sub> applies to -40 °C through +85 °C temperature range.
- IPP is a repetitive surge rating and is guaranteed for the life of the product.
- · Listed SIDACtor devices are bi-directional. All electrical parameters and surge ratings apply to forward and reverse polarities.
- V<sub>DRM</sub> is measured at I<sub>DRM</sub>.
- V<sub>S</sub> is measured at 100 V/μs.
- Special voltage (V<sub>S</sub> and V<sub>DRM</sub>) and holding current (I<sub>H</sub>) requirements are available upon request.
- Off-state capacitance (C<sub>O</sub>) is measured at 1 MHz with a 2 V bias and is a typical value.

# Surge Ratings

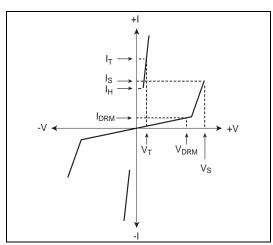
Series	I <sub>PP</sub> 8x20 µs Amps	I <sub>TSM</sub> 60 Hz Amps	di/dt Amps/µs
E	3000	400	500

<sup>\*\*</sup> I<sub>T</sub> is a free air rating; heat sink I<sub>T</sub> rating is 25 A.

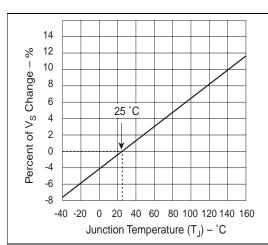
## **Thermal Considerations**

Package Symbol		Parameter	Value	Unit
Pin2	TJ	Operating Junction Temperature Range	-40 to +150	°C
TO-220	Ts	Storage Temperature Range	-65 to +150	°C
	T <sub>C</sub>	Maximum Case Temperature	100	°C
	R <sub>θJC</sub> ∗	Thermal Resistance: Junction to Case	1.7	°C/W
Pin1 Pin3	R <sub>θ</sub> JA	Thermal Resistance: Junction to Ambient	56	°C/W

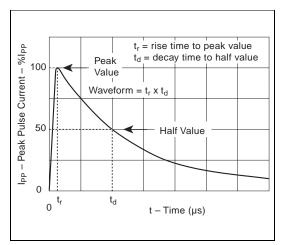
<sup>\*</sup> ReJC rating assumes the use of a heat sink and on state mode for extended time at 25 A, with average power dissipation of 29.125 W.



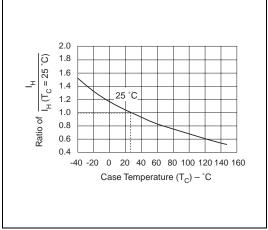
V-I Characteristics



Normalized V<sub>S</sub> Change versus Junction Temperature



 $t_{r} x t_{d}$  Pulse Wave-form



Normalized DC Holding Current versus Case Temperature